


LISTA DE APLICACIONES - BUYERS GUIDE


RB0041



8 424073 116277


Qty: 944 Weight: 790

O.E.M.	MAKE
04491-10151	TOYOTA
4 434 817	SEAT



4x

RB0041



Bendix

108.9x39.1x12.5

WVA	FMSI
20073	D54-790

Sin Filas



Trac.	CC	Kw	CV		
					
				Front / Rear	

FIAT									
124 (124_) 07.66-07.75						Sedán (Large family car-D Segment)			
1200 (TA) (124 A.000)		Gasolina	RWD	1197		44	60	07.66-10.73	*
124 Familiare (124_) 04.67-03.75						[CAMBIADO]:Break (Large family car-D Segment)			
1200 (124 A.000)		Gasolina	RWD	1197		44	60	04.67-05.73	*
124 Spider (124_) 01.66-11.85						Cabrío (Large family car-D Segment)			
1500 Sport (BS) (124 AC.000)		Gasolina	RWD	1438		66	90	01.66-12.72	*
125 (125_) 07.67-03.74						Sedán (Large family car-D Segment)			
1.6 (TA) (125 B.000)		Gasolina	RWD	1608		74	100	10.68-10.73	*
128 (128_) 03.69-12.84						Sedán (Compact car-C Segment)			
1.1 (128A) (128 A.000)		Gasolina	FWD	1116		40	55	03.69-12.84	*
850 (100_) 07.64-12.72						Coupé (Supermini car-B Segment)			
0.9 Sport (100 GL.040)		Gasolina	RWD	903		38	52	02.68-10.72	*
850 (100_) 07.64-10.72						Sedán (Supermini car-B Segment)			
0.8 (100 G.000)		Gasolina	RWD	843		25	34	07.64-10.72	*
0.8 (100 G.002)		Gasolina	RWD	843		27	37	07.64-10.72	*
0.8 Special (GB) (100 GB.000)		Gasolina	RWD	843		35	48	03.68-10.72	*
850 Spider (100_) 10.65-12.73						Cabrío (Supermini car-B Segment)			
0.8 (126 G.100)		Gasolina	RWD	843		36	49	10.65-10.68	*
0.9 Sport (100 GL.040)		Gasolina	RWD	903		38	52	03.68-12.72	*
SEAT									

LISTA DE APLICACIONES - BUYERS GUIDE

1500 01.66-					Sedán (Large family car-D Segment)			
1.5	Gasolina	FWD	1495	55	75	01.66-	*	
1.5	Gasolina	FWD	1495	55	75	01.66-		
TOYOTA								
COROLLA III-IV (TE72_) 07.75-07.82					[CAMBIADO]:Break (Supermini car-B Segment)			
1.2 (KE36, KE30) (3K)	Gasolina	RWD	1166	40	54	07.75-07.79	*	
1.2 (KE36, KE30) (3K-B)	Gasolina	RWD	1166	40	54	07.75-07.79	*	
1.2 (KE36, KE30) (3K-C)	Gasolina	RWD	1166	40	54	07.75-07.79	*	
1.2 (KE36, KE30) (3K-H)	Gasolina	RWD	1166	40	54	07.75-07.79	*	
COROLLA III-IV (KE) 07.75-12.82					Coupé (Supermini car-B Segment)			
1.2 (KE35) (3K-B)	Gasolina	RWD	1166	40	54	07.75-01.80	*	
1.2 (KE35) (3K-C)	Gasolina	RWD	1166	40	54	07.75-01.80	*	
1.2 (KE35) (3K-H)	Gasolina	RWD	1166	40	54	07.75-01.80	*	
COROLLA II-IV (KE, TE) 10.72-01.80					[CAMBIADO]:Fastback (Supermini car-B Segment)			
1.2 (KE36_, KE36RV) (3K-B)	Gasolina	RWD	1166	40	54	09.76-01.80	*	
1.2 (KE36_, KE36RV) (3K-C)	Gasolina	RWD	1166	40	54	09.76-01.80	*	
1.2 (KE36_, KE36RV) (3K-H)	Gasolina	RWD	1166	40	54	09.76-01.80	*	
COROLLA II-IV (KE_, TE_) 02.70-11.82					Sedán (Supermini car-B Segment)			
1.2 (KE20, KE25, KE30) (3K-B)	Gasolina	RWD	1166	40	54	08.74-12.80	*	
1.2 (KE20, KE25, KE30) (3K-C)	Gasolina	RWD	1166	40	54	08.74-12.80	*	
1.2 (KE20, KE25, KE30) (3K-H)	Gasolina	RWD	1166	40	54	08.74-12.80	*	