


# LISTA DE APLICACIONES - BUYERS GUIDE

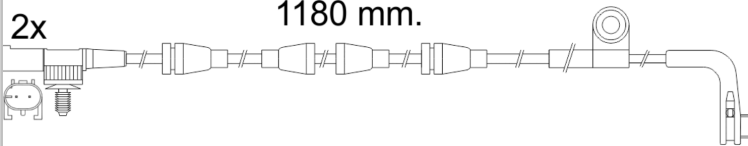
## 610482RB




8 424073 187116

Weight: 144

O.E.M.	MAKE
SOE000025	LAND ROVER



## 610482RB



1180 mm.

**WVA**  
 24192  
 Sin Filas



Trac.	CC	Kw	CV		
					 Front / Rear

LAND ROVER								
DISCOVERY III / LR3 (L319) 07.04-09.09					Closed SUV (Executive SUV-J Segment)			
4.0 V6	Gasolina	FWD	4009	156	212	10.04-09.09	*	
4.0	Gasolina	FWD	4009	161	219	02.05-09.09	*	
4.4 4x4 (448PN)	Gasolina	4WD	4394	220	299	07.04-09.09	*	
2.7 TD 4x4 (276DT)	Diesel	4WD	2720	140	190	07.04-09.09	*	
DISCOVERY IV / LR4 (L319) 09.09-					[CAMBIADO]:Furgón (Executive SUV-J Segment)			
3.0 TD 4x4 (306DT)	Diesel	4WD	2993	155	211	01.11-12.17	*	
3.0 TD 4x4 (306DT)	Diesel	4WD	2993	180	245	01.11-12.17	*	
3.0 TD 4x4 (306DT)	Diesel	4WD	2993	188	256	01.11-12.17	*	
DISCOVERY IV / LR4 (L319) 09.09-					Closed SUV (Executive SUV-J Segment)			
3.0 4x4 (306PS)	Gasolina	4WD	2995	250	340	08.13-12.18	*	
4.0 4x4 (406PN)	Gasolina	4WD	4009	160	218	09.09-12.18	*	
5.0	Gasolina	FWD	4394	280	381	09.09-	*	
5.0 V8 4x4 (508PN)	Gasolina	4WD	4999	276	375	09.09-12.18	*	
2.7 TD 4x4 (276DT)	Diesel	4WD	2720	140	190	09.09-12.18	*	
3.0 TD 4x4 (306DT)	Diesel	4WD	2993	155	211	05.10-12.18	*	
3.0 TD 4x4 (306DT)	Diesel	4WD	2993	180	245	09.09-12.18	*	
3.0 TD 4x4 (306DT)	Diesel	4WD	2993	183	249	07.12-12.18	*	
3.0 SDV6 4x4 (306DT)	Diesel	4WD	2993	188	256	11.09-12.18	*	
3.0 TD 4x4 (306DT)	Diesel	4WD	2993	200	272	09.09-12.18	*	
RANGE ROVER III (L322) 03.02-12.12					Closed SUV (Luxury Crossover SUV-J Segment)			
5.0 4x4 (508PN)	Gasolina	4WD	4999	276	375	09.09-08.12	*	

# LISTA DE APLICACIONES - BUYERS GUIDE

5.0 4x4 (508PS)	Gasolina	4WD	4999	375	510	09.09-08.12	*
3.6 D 4x4 (368DT)	Diesel	4WD	3628	200	272	04.06-08.12	*
<b>RANGE ROVER SPORT (L320) 02.05-03.13</b>				<b>SUV (Luxury Crossover SUV-J Segment)</b>			
4.2 4x4 (428PS)	Gasolina	4WD	4196	298	405	09.05-02.10	*
4.2 4x4 (428PS)	Gasolina	4WD	4197	287	390	02.05-03.13	*
4.2	Gasolina	FWD	4197	291	396	02.05-	*
4.2 4x4 (428PS)	Gasolina	4WD	4197	291	396	01.06-02.10	*
4.4 4x4 (448PN)	Gasolina	4WD	4394	220	299	02.05-03.13	*
5.0 4x4 (508PN)	Gasolina	4WD	4999	276	375	07.09-03.13	*
5.0 4x4 (508PS)	Gasolina	4WD	4999	372	506	04.09-03.13	*
5.0 4x4 (508PS)	Gasolina	4WD	4999	375	510	09.09-03.13	*
2.7 D 4x4 (276DT)	Diesel	4WD	2720	140	190	02.05-03.13	*
3.0 D 4x4 (306DT)	Diesel	4WD	2993	155	211	05.10-03.13	*
3.0 D 4x4 (306DT)	Diesel	4WD	2993	180	245	09.09-03.13	*
3.0 D 4x4 (306DT)	Diesel	4WD	2993	183	249	08.12-03.13	*
3.0 D 4x4 (306DT)	Diesel	4WD	2993	188	256	06.11-03.13	*
3.6 D 4x4 (368DT)	Diesel	4WD	3628	200	272	04.06-03.13	*